

# Winnebago County Health Department COVID-19 Weekly Data Summary

July 22, 2022

# COVID-19 WEEKLY SNAPSHOT FOR WINNEBAGO COUNTY



### Key Points:

- Our CDC community level is **MEDIUM** after being in the **LOW** category since June 9<sup>th</sup>.
- Case rate increased 2.7% compared to the previous week.
- Cases are projected to rise through midsummer; take precautions if you are at high risk.
- General recommendations (click each statement for more information):
  - #KnowBeforeYouGo <u>Test before going to group events to help protect others.</u>
  - Get tested if you are ill or suspect exposure.
  - Vaccinate or get your booster if you are not up to date.
  - If you are at high risk for severe illness speak with your health care provider about precautions you can take.
  - o <u>Consider wearing a mask if you are in contact with someone who is high risk.</u>

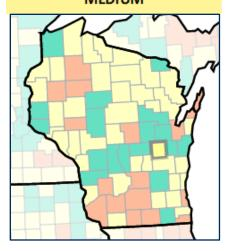
Vaccines now available for children 6 months & older!



Visit <u>www.wcvaccine.org</u> for local vaccination locations.

### WINNEBAGO COUNTY CDC COMMUNITY LEVEL

#### Winnebago County's CDC Community Level is MEDIUM



#### **Community Recommendations:**

- Talk with your health care provider about wearing a mask in public if you are immunocompromised or at high risk for severe diseases.
- Consider wearing a mask while indoors if you live with someone at high risk or come into contact with someone who is high risk.
- Get tested if you have symptoms or were exposed. Stay home if you are sick and waiting for results.
- Get vaccinated. Staying up to date on your COVID-19 vaccines is the best thing you can do, no matter the community level.

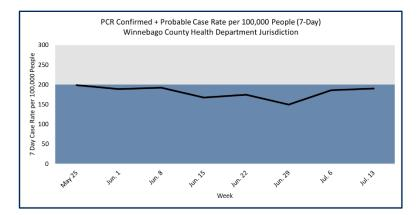
#### **Current Community Level Metrics for Winnebago County:**

- Case rate per 100,000 population: 194.87
- New COVID-19 admissions per 100,000 population: 4.7
- % staffed inpatient beds, patients with confirmed COVID-19: 4.2%

#### Find additional information about Community Level on our website.

### 7 DAY CASE RATE FOR PCR CONFIRMED + PROBABLE CASES

### WINNEBAGO COUNTY HEALTH DEPARTMENT JURISDICTION



Cases per 100,000 people

15

Number of

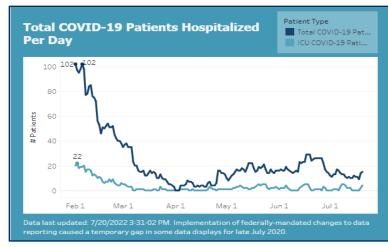
patients

hospitalized

190.6

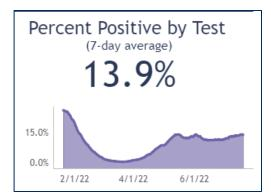


# HOSPITALIZATIONS IN FOX VALLEY HERC REGION



10 Previous week

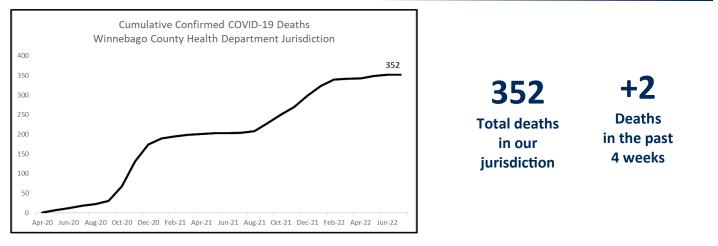
# PERCENT POSITIVITY FOR WISCONSIN (PAST 7 DAYS)



13.9%	<b>13.2%</b>	
Percent	Percent	
Positivity	Positivity	
current week	previous week	

Click here for testing locations in Winnebago County.

# **NEW DEATHS OCCURING IN THE PAST 4 WEEKS**



### **Additional COVID-19 Information:**

- WCHD COVID-19 Webpage
- COVID-19 Vaccination Locations and Resources
- Weekly Data Summaries
- Situation Update
- WI DHS COVID Data
- Vaccination Data

- **CDC Variant Tracker**
- COVID-19 Testing Locations and Resources
- **CDC Community Level**
- New York Times Winnebago County Data
- Wastewater Surveillance Data

Staying up to date with COVID-19 <u>vaccines</u>, getting <u>tested</u> if you have symptoms or were <u>exposed</u>, and <u>isolating</u> if infected continue to be important tools in reducing spread of the virus.

Questions? Call the COVID Hotline at 920-232-3026.