

# Winnebago County Health Department COVID-19 Weekly Data Summary

September 30, 2022

# COVID-19 WEEKLY SNAPSHOT FOR WINNEBAGO COUNTY

Community Level:

LOW

No change in level since 8/18/22

Cases per Day (7-Day Average):

27

+0 cases on avg. since 9/21/22

Hospitalizations in Fox Valley:

12

-2 patients Since 9/21/22

#### **Key Points:**

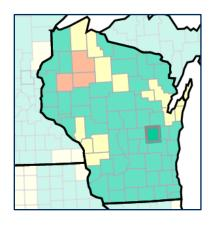
- Our CDC community level is <u>LOW</u>.
- General recommendations (click each statement for more information):
  - o #KnowBeforeYouGo <u>Test before going to group</u> events to help protect others.
  - o Get tested if you are ill or suspect exposure.
  - <u>Vaccinate or get your booster if you are eligible.</u>
    - The updated booster is now available. The updated booster targets the original virus and the newest Omicron subvariants. Find additional information and vaccination locations at www.wcvaccine.org.
  - o <u>If you are at high risk for severe illness, speak with your health care provider about</u> precautions you can take.
  - Consider wearing a mask if you are in contact with someone who is high risk.

Updated Bivalent
Booster now
available for anyone
12 years and older!



# WINNEBAGO COUNTY CDC COMMUNITY LEVEL

Winnebago County's CDC Community Level is LOW



#### **Community Recommendations:**

- Get tested if you have symptoms or were exposed. Stay home if you are sick and waiting for results.
- Test before you go to a group gathering to help protect others.
- Get vaccinated. Staying up to date on your COVID-19 vaccines is the best thing you can do, no matter the community level.

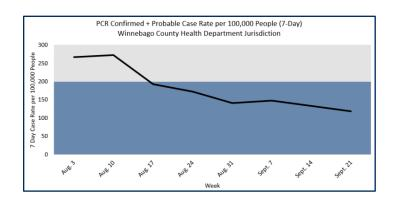
#### **Current Community Level Metrics for Winnebago County:**

- Case rate per 100,000 population: 119.83
- New COVID-19 admissions per 100,000 population: 6.9
- % staffed inpatient beds, patients with confirmed COVID-19: 4.4%

Find additional information about Community Level on our website.

## 7 DAY CASE RATE FOR PCR CONFIRMED + PROBABLE CASES

#### WINNEBAGO COUNTY HEALTH DEPARTMENT JURISDICTION



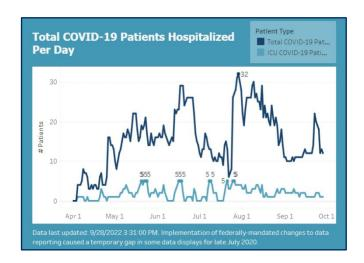
118.4 Cases per

Cases per 100,000 people 133.3

Previous week



# **HOSPITALIZATIONS IN FOX VALLEY HERC REGION**



**12** 

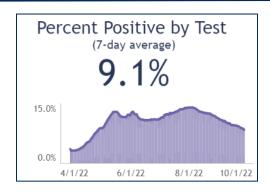
Number of patients hospitalized

14

Previous week



# PERCENT POSITIVITY FOR WISCONSIN (PAST 7 DAYS)



9.1%
Percent
Positivity

current week

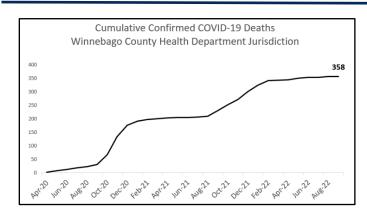
10.1%
Percent
Positivity

previous week

1

Click here for testing locations in Winnebago County.

## **NEW DEATHS OCCURING IN THE PAST 4 WEEKS**



358

Total deaths in our jurisdiction

+0

Deaths in the past 4 weeks

#### **Additional COVID-19 Information:**

WCHD COVID-19 Webpage

**COVID-19 Vaccination Locations and Resources** 

Weekly Data Summaries

**Situation Update** 

WI DHS COVID Data

**Vaccination Data** 

**NEW!** Isolation Guidance

NEW! CDC Guidance: Schools & Child Care Programs

**CDC Variant Tracker** 

**COVID-19 Testing Locations and Resources** 

**CDC Community Level** 

New York Times Winnebago County Data

Wastewater Surveillance Data

Staying up to date with COVID-19 <u>vaccines</u>, getting <u>tested</u> if you have symptoms or were <u>exposed</u>, and <u>isolating</u> if infected continue to be important tools in reducing spread of the virus.

Questions? Call the Public Health Hotline at 920-232-3026.