

# Winnebago County Health Department COVID-19 Weekly Data Summary

August 5, 2022

# COVID-19 WEEKLY SNAPSHOT FOR WINNEBAGO COUNTY

Community Level:

**MEDIUM** 

At this level since 7/21/22

<u>Cases per Day</u> (7-Day Average):

55

+6 cases on avg. since 7/28/22

Hospitalizations in Fox Valley:

23

-5 patients Since 7/28/22

#### **Key Points:**

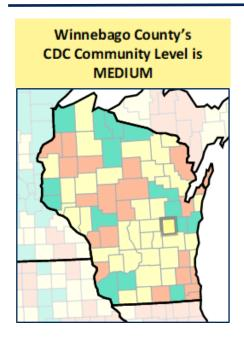
- Our CDC community level is <u>MEDIUM</u>.
- Case rate increased 6% compared to the previous week.
- Cases are rising, which indicates increased risk of community transmission.
- General recommendations (click each statement for more information):
  - o #KnowBeforeYouGo <u>Test before going to group events to help protect others.</u>
  - Get tested if you are ill or suspect exposure.
  - Vaccinate or get your booster if you are not up to date.
  - o <u>If you are at high risk for severe illness speak with your health care provider about</u> precautions you can take.
  - Consider wearing a mask if you are in contact with someone who is high risk.

Vaccines now available for children 6 months & older!



Visit <u>www.wcvaccine.org</u> for local vaccination locations.

# WINNEBAGO COUNTY CDC COMMUNITY LEVEL



#### **Community Recommendations:**

- Talk with your health care provider about wearing a mask in public if you are immunocompromised or at high risk for severe diseases.
- Consider wearing a mask while indoors if you live with someone at high risk or come into contact with someone who is high risk.
- Get tested if you have symptoms or were exposed. Stay home if you are sick and waiting for results.
- Get vaccinated. Staying up to date on your COVID-19 vaccines is the best thing you can do, no matter the community level.

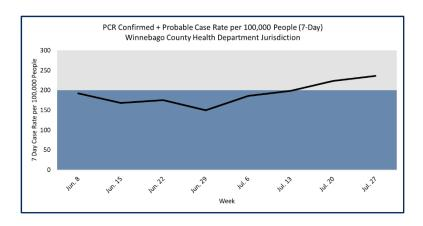
#### **Current Community Level Metrics for Winnebago County:**

- Case rate per 100,000 population: 241.41
- New COVID-19 admissions per 100,000 population: 6.4
- % staffed inpatient beds, patients with confirmed COVID-19: 5.5%

Find additional information about Community Level on our website.

### 7 DAY CASE RATE FOR PCR CONFIRMED + PROBABLE CASES

#### WINNEBAGO COUNTY HEALTH DEPARTMENT JURISDICTION



236.1

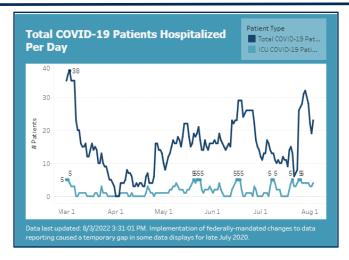
Cases per 100,000 people

223.1

Previous week



## HOSPITALIZATIONS IN FOX VALLEY HERC REGION **I**



23

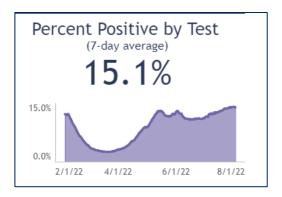
Number of patients hospitalized

28

Previous week



# PERCENT POSITIVITY FOR WISCONSIN (PAST 7 DAYS)



15.1%

Percent

Positivity

current week

14.8%

Percent

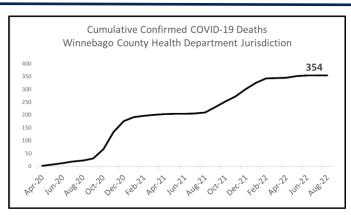
Positivity

previous week



Click here for testing locations in Winnebago County.

### **NEW DEATHS OCCURING IN THE PAST 4 WEEKS**



354
Total deaths in our jurisdiction

+0
Deaths
in the past
4 weeks

#### **Additional COVID-19 Information:**

WCHD COVID-19 Webpage

**COVID-19 Vaccination Locations and Resources** 

**Weekly Data Summaries** 

Situation Update

WI DHS COVID Data

Vaccination Data

**CDC Variant Tracker** 

**COVID-19 Testing Locations and Resources** 

**CDC Community Level** 

New York Times Winnebago County Data

Wastewater Surveillance Data

Staying up to date with COVID-19 <u>vaccines</u>, getting <u>tested</u> if you have symptoms or were <u>exposed</u>, and <u>isolating</u> if infected continue to be important tools in reducing spread of the virus.

Questions? Call the COVID Hotline at 920-232-3026.